


RUSSELL SIMPSON

An incredibly unique six bedroom house in Chelsea

GLEBE PLACE CHELSEA SW3 Glebe Place

£8,500 P/W

BEDROOMS 6	INTERNAL $4,000$ so ft	outdoor 540 sq ft	^{furnished status} Furnished / Unfurnished
bathrooms	371 бам	epc	COUNCIL TAX
5		C	RBKC, H







The Property

This immaculate Victorian house on Glebe Place encases one of the most spectacular contemporary interiors ever seen in the area.

You enter a classical London facade to find modern, state-of-the-art finishes, designs, architecture, and art. The light throughout is outstanding and every room is an incredible experience as well as a fantastic living space for a multitude of different tenants.

img 1	Exterior
img 2	Ultra Modern Kitchen

Russell Simpson




Indoor Spaces

The house benefits from a unique double-height living room leading directly onto the 30ft west-facing garden. There is a separate kitchen, dining room, cinema room, and study all with their own individual and original style that cannot fail to impress and amaze.

5

img 1

Entrance Hall






Bedroom Spaces

The principle bedroom suite is situated on the first floor with the bedroom positioned to the rear with lovely views over the garden.

The contemporary design is continued throughout the house and the master bathroom exemplifies this fantastic creativity with petrified moss being used as a wonderful texture and colour dividing the bath and shower.

img 1	Principal Bedroom	
img 2	Principal Bathroom	





The Neighbourhood

This impressive property is situated on one of the most sought-after and beautiful streets in Chelsea.

7

Glebe Place, London

Approx Gross Internal Area

(Excluding Void and Vaults) 4,000 sq ft / 371 sq m

RUSSELL SIMPSON



LOWER GROUND FLOOR

This plan is for layout guidance only. Not drawn to scale unless stated. Windows and door oponings are approximate. While every care is taken in the proparation of this plan. Please check all dimensions, shapes, and compass bearings before making any decisions reliant upon them.

RUSSELL SIMPSON

Contact Us

+44 (0) 20 7225 0277

151A Sydney Street London SW3 6NT

chelsea@russellsimpson.co.uk

In accordance with the Property Mis-Description Act 1991, the following details have been prepared in good faith, and are not intended to constitute part of an offer or contract. Any information contained herein (whether in the text, plans or photographs) is given in good faith but should not be relied upon as being a statement of representation of fact. Nothing in these Particulars shall be deemed to be a statement that the property is in good condition or otherwise nor that any services or facilities are in good working order. Any measurements of distances referred to herein are approximate only. October 2021